Weather Merit Badge


Hiller Aviation Museum

Weather Instruments

Requirement 9A

Make one of the following instruments: wind vane, anemometer, rain gauge, hygrometer. Keep a daily weather log for one week using information from this instrument as well as from other sources such as local radio and television stations, NOAA Weather Radio All Hazards, and internet sources (with your parent's permission). Record the following information at the same time every day: wind direction and speed, temperature, precipitation, and types of clouds. Be sure to make a note of any morning dew or frost. In the log, also list the weather forecasts from radio or television at the same time each day and show how the weather really turned out.

Parts





Attach Station to Stake


IMPORTANT!

Remove glass rain gauge tube to avoid breakage.






Attach Anemometer Arm



Attach arm for anemometer.

Insert Rain Gauge Tube




Warning: Rain gauge tube is made of glass and is fragile.

Recommended: Remove tube and keep safely wrapped when transporting.

If tube breaks, there are many DIY rain gauge guidelines on the internet with just the materials you likely already have at home!

Unfortunately, Hiller does not offer replacement rain gauge tubes.

Parts of the Weather Station



Weather Log - Homework

	Day 1	Day 2	Day 3	
Date:	10/01	10/02	10/03	
SCOUT'S WEATHER DATA				
Time	7:05 AM	6:58 AM	7:00 AM	
Cloud Types	Cumulus	Cirrus	None	
Dew/Frost	None	Dew	None	
Precipitation	0	0.2 inches	0	
Temperature	71 F	65 F	70 F	
Wind Direction	NE	N	NE	
Wind Speed	0mph	4 mph	3mph	

Example (actual log covers 7 days)

	Day 1	Day 2	Day 3	
Date:	10/01	10/02	10/03	
WEATHER DATA FORECAST (outside source)				
Time	7:00 AM	7:00 AM	7:00 AM	
Source	Weather.com	Weather.com	Weather.com	
Precipitation	0	Light Rain	0	
Temperature	68 F	68 F	70 F	
Wind Direction	N	NW	NE	
Wind Speed	5mph	4mph	4mph	

Weather Homework



Upon completion of both requirements 2 and 9A, please return these 3 things:

- 1. Completed homework sheet
- 2. Your partially endorsed blue card
- 3. A self-addressed stamped envelope to:



Hiller Aviation Museum
ATTN: Merit Badge Homework
601 Skyway Road
San Carlos, CA 94070

Please allow up to 3 weeks turnaround time for your returned blue card to be returned.

No walk-ins accepted—if urgent, please contact us at education@hiller.org to arrange an appointment.